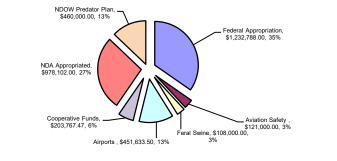
| Acreage Worked |            |
|----------------|------------|
| Private        | 2,447,943  |
| FS             | 336,282    |
| BLM            | 14,641,625 |
| Tribal         | 4,000      |
| State          | 100,810    |
| Other          | 34,240     |
| Total          | 17,464,090 |

| Acreage Worked                   |         |    |     |        |       |       |
|----------------------------------|---------|----|-----|--------|-------|-------|
| 15<br><b>suoilliw</b> 5<br>0     | Private | FS | BLM | Tribal | State | Acres |
| Nevada State and Federal Funding |         |    |     |        |       |       |



| Federal Appropriation | \$1,232,788.00 |
|-----------------------|----------------|
| Aviation Safety       | \$121,000.00   |
| Feral Swine           | \$108,000.00   |
| Airports              | \$451,633.50   |
| Cooperative Funds     | \$203,767.47   |
| NDA Appropriated      | \$978,102.00   |
| NDOW Predator Plan    | \$460,000.00   |
|                       | \$3,555,290.97 |
|                       |                |

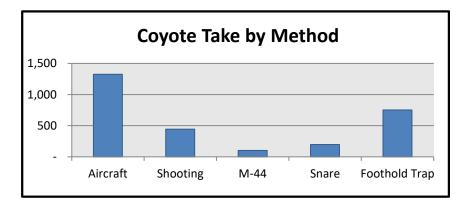
| Covoto | Taka | hv | Method |
|--------|------|----|--------|
| Coyole | таке | Dy | weinou |

| Aircraft      | 1,325 |
|---------------|-------|
| Shooting      | 445   |
| M-44          | 103   |
| Snare         | 197   |
| Foothold Trap | 751   |
| Total         | 2,821 |

| Other Take         |         |
|--------------------|---------|
| Mountain Lion      | 19      |
| Feral Swine        | 1       |
| European Starlings | 428,214 |

Aerial Hours Worked

786.5

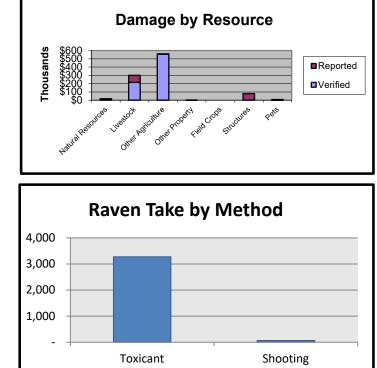


| Damage by Resource                            | Verified by WS | Reported  |  |
|---|----------------|-----------|--|
| Natural Resources                             | \$14,827       | \$335     |  |
| Livestock                                     | \$215,850      | \$83,658  |  |
| Other Agriculture                             | \$556,875      | \$160     |  |
| Other Property                                | \$0            | \$200     |  |
| Field Crops                                   | \$0            | \$0       |  |
| Structures                                    | \$0            | \$80,200  |  |
| Pets  | \$3,100        | \$4,700   |  |
| Total   | \$790,652      | \$169,253 |  |
| \$\$\$ damage would be much higher without an |                |           |  |
| effective wildlife damage management program  |                |           |  |

## Raven Take

| Toxicant | 3,274 |
|----------|-------|
| Shooting | 67    |
| Total    | 3,341 |

| Disease Sampling     | 233 |
|----------------------|-----|
|                      |     |
| Technical Assistance |     |
| Provided             | 725 |



## Resources Protected

The Nevada Wildlife Services Program helped Nevada's ranchers, farmers, wildlife managers, and the general public protect over **\$956 million** in resources in FY 2022.

Federal 2023 Federal Budget- TBD-Operating under Continuing Resolution

Resources Protected

| Agriculture       | \$515,575,896 |
|-------------------|---------------|
| Natural Resources | \$11,360,612  |
| Property          | \$423,468,700 |
| Human Health      | \$125         |
| Total             | \$950,405,333 |